

Magellan Global Equities Fund (Currency Hedged) (Managed Fund)

ARSN: 606 840 206 Ticker: MHG

Fund Facts

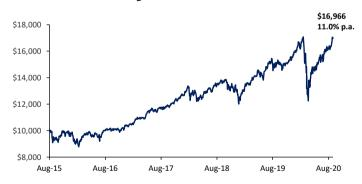
Portfolio Managers	Lead Portfolio Manager: Hamish Douglass Co-Portfolio Manager: Arvid Streimann		
Structure	ASX-quoted Global Equities Fund, \$AUD Hedged		
Inception Date	4 August 2015		
Management Fee ¹	1.35% per annum		
Fund Size	AUD \$261.0 million		
Distribution Frequency	Annually at 30 June		
Performance Fee ¹	10.0% of the excess return over the higher of the Index Relative Hurdle (MSCI World Net Total Return Index (hedged to AUD)) and the Absolute Return Hurdle (the yield of 10-year Australian Government Bonds). Additionally, the Performance Fees are subject to a high water mark.		
iNAV tickers	Bloomberg Thomson Reuters IRESS	MHG AU Equity MHG.AX MHG.AXW	y MHGIV Index MHGAUiv.P MHGINAV.ETF

¹All fees are inclusive of the net effect of GST

Fund Features

- Currency hedged version of the ASX-quoted Magellan Global Equities Fund (Managed Fund)
- · Fund is actively managed
- Minimum administration for investors; no paperwork needed to trade
- Units can be bought or sold on the ASX like any other listed security
- · Efficient and live pricing
- · Provision of liquidity by the Fund
- Settlement via CHESS
- Magellan has significant investment alongside unit holders.

Performance Chart growth of AUD \$10,000*



Fund Performance*

	Fund (%)	Index (%)**	Excess (%)
1 Month	5.2	6.1	-0.9
3 Months	11.1	12.0	-0.9
6 Months	12.5	11.4	1.1
1 Year	12.1	11.7	0.4
3 Years (% p.a.)	12.8	8.9	3.9
5 Years (% p.a.)	12.4	10.2	2.2
Since Inception (% p.a.)	11.0	8.5	2.5

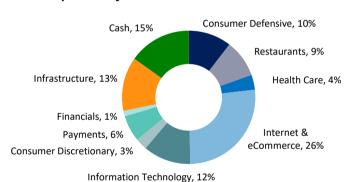
Capital Preservation Measures[^]

Adverse Markets	3 Years	Since Inception
No of observations	11	15
Outperformance consistency	91%	93%
Down Market Capture	0.6	0.6

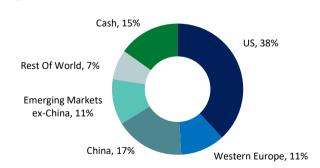
Top 10 Holdings

To alababatical and an	Co-to-::#
In alphabetical order	Sector#
Alibaba Group Holding Ltd	Internet & eCommerce
Alphabet Inc	Internet & eCommerce
Facebook Inc-A	Internet & eCommerce
Microsoft Corp	Information Technology
Novartis AG	Health Care
Reckitt Benckiser Group	Consumer Defensive
SAP SE	Information Technology
Starbucks Corp	Restaurants
Tencent Holdings Ltd	Internet & eCommerce
Visa Inc	Payments

Sector Exposure by Source of Revenue#



Geographical Exposure by Source of Revenue#



[`]Risk measures are calculated after fees. An adverse market is defined as a negative quarter, rolled monthly, for the MSCI World Net Total Return Index (Hedged to AUD). Down market capture shows if a fund has outperformed a benchmark during periods of market weakness, and if so, by how much. Fectors are internally defined. Geographical exposure is calculated on a look through basis based on

underlying revenue exposure of individual companies held within the portfolio. Cash exposure includes profit/loss on currency hedging. Exposures may not sum to 100% due to rounding. Calculations are based on the monthly ASX released net asset value with distributions reinvested, after ongoing fees and expenses but excluding individual tax, member fees and entry fees (if applicable). Fund Inception 4 August 2015. Returns denoted in AUD.

MSCI World Net Total Return Index (hedged to AUD)

Important Information: Units in the fund(s) referred to herein are issued by Magellan Asset Management Limited ABN 31 120 593 946, AFS Licence No. 304 301 ('Magellan'). This material has been prepared for general information purposes only and must not be construed as investment advice or as an investment recommendation. This material does not take into account your investment objectives, financial situation or particular needs. This material does not constitute an offer or inducement to engage in an investment activity nor does it form part of any offer documentation, offer or invitation to purchase, sell or subscribe for interests in any type of investment product or service. You should read and consider any relevant offer documentation applicable to any investment product or service and consider obtaining professional investment advice tailored to your specific circumstances before making any investment decision. A copy of the relevant PDS relating to a Magellan financial product or service may be obtained by calling +61 2 9235 4888 or by visiting www.magellangroup.com.au. Past performance is not necessarily indicative of future results and no person guarantees the future performance of any fund, the amount or timing of any return from it, that asset allocations will be met, that it will be able to implement its investment strategy or that its investment objectives will be achieved. No representation or warranty is made with respect to the accuracy or completeness of any of the information contained in this material. Magellan will not be responsible or liable for any losses arising from your use or reliance upon any part of the information contained in this material. Further information regarding any benchmark referred to herein can be found at www.magellangroup.com.au. Any trademarks, logos, and service marks contained herein may be the registered and unregistered trademarks of their respective owners. This material and the information contained within it may not be reproduced, or disclosed, in whole or in part, without the prior written consent of Magellan.

MHG44074