Wilson Asset Management

Geoff Wilson AO
Chairman & Chief Investment Officer



Wilson Asset Management

Disclaimer

Wilson Asset Management and their related entities and each of their respective directors, officers and agents (together the Disclosers) have prepared the information contained in these materials in good faith.

However, no warranty (express or implied) is made as to the accuracy, completeness or reliability of any statements, estimates or opinions or other information contained in these materials (any of which may change without notice) and to the maximum extent permitted by law, the Disclosers disclaim all liability and responsibility (including, without limitation, any liability arising from fault or negligence on the part of any or all of the Disclosers) for any direct or indirect loss or damage which may be suffered by any recipient through relying on anything contained in or omitted from these materials.

This information has been prepared and provided by Wilson Asset Management. To the extent that it includes any financial product advice, the advice is of a general nature only and does not take into account any individual's objectives, financial situation or particular needs. Before making an investment decision an individual should assess whether it meets their own needs and consult a financial advisor.

W A M Alternative Assets

Alternative investment opportunities, managed by an exceptional team

Alternative asset opportunities

Key benefits

- Absolute returns uncorrelated with equity markets
- Diversification
- Lower volatility than equities
- Exposure to innovative investment products and strategies typically available only to wholesale and institutional investors

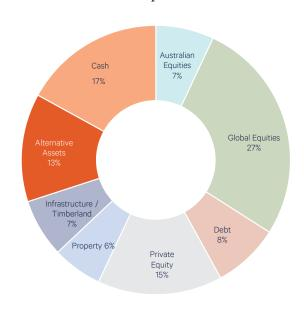
Real assets
Private equity
Real estate

Private debt

Infrastructure

A critical and growing asset class

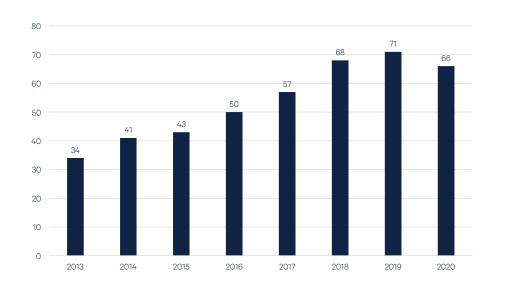
Australian Government Future Fund's portfolio composition



Total alternative assets = 41%







Top holdings

Real Assets

Water Rights



Pioneer and leading non-irrigator water investor in Australia

Agriculture

Strategic Australian Agricultural Fund

A diversified portfolio of Australian agricultural assets and water entitlements

Private Equity

Growth Capital











Venture Capital





Real Estate

US Real Estate

2 Rector Street, Manhattan, New York 441 Ninth Avenue, Manhattan, New York

Australian Real Estate

Darra Industrial Income Fund Revesby Industrial Income Fund

Investment Committee

Geoff Wilson AO

BSc GMQ FFINSIA FAICD

Board Director & Investment Committee member

Geoff is the Founder, Chairman & Chief Investment Officer of Wilson Asset Management (International) Pty Limited and the Chairman of the six LICs it manages. Geoff has over 39 years' direct experience in investment markets having held a variety of senior investment roles in Australia, the UK and the US.

John Roberts

LLB

Investment Committee member

John Roberts has almost three decades' investment experience gained in senior alternatives focused roles with Macquarie Group, including Head of Europe, Joint Head of Macquarie Capital Advisers, Global Head of Macquarie Capital Funds and Executive Chairman of Macquarie Funds Group. John is currently Chairman of Macquarie Infrastructure and Real Assets and a Partner at Alfred Street Investment Partners.

Adrian Siew

BSc (Hons I)

Board Director & Investment Committee member

Adrian is a highly experienced alternatives professional with almost 25 years' investment experience gained in senior roles with Nacre Holdings, The Carlyle Group and The Straits Trading Company, beginning his career in M&A with Goldman Sachs.


To be announced

Portfolio Manager

A highly experienced and credentialed portfolio manager with alternatives experience gained in the US, UK, Europe and Australia.

Expertise in LICs, commitment to shareholder engagement





The Sydney Morning Herald @

" It's the time you can buy a dollar \$150M IPO of assets for 50c." W A M Active

66 Rule number one is 'do not lose money'. Rule number two is the same as rule number one."

W A M Capital \$20M IPO

W | A | M Research \$161M IPO



Fascination with how stocks Page 10 make money runs deep

Management earmarks a performer











Geoff Wilson is awarded the Order of Australia

W | A | M Global

\$466M IPO

20 7 W | A | M Microcap \$154M IPO





Page/11/

Investment & management team



Geoff Wilson AO BSc GMQ FFINSIA FAICD Chairman & Chief Investment Officer



Kate Thorley BCom CA GAICD Chief Executive Officer



Catriona Burns BCom MAppFin FFINSIA CFA Lead Portfolio



Matthew Haupt BCom GradDipAppFin CFA





Oscar Oberg LLB BBus CFA

Lead Portfolio Manager



Adrian Siew BSc (Hons I)

IC Member Director



Tobias Yao BCom CFA

Portfolio Manager



John Ayoub LLB BA GradCertAppFin

Portfolio Manager



Nick Healy BEng (Hons) MBA Senior Equity

Analyst



BBus (Fin) CA

Shaun Weick

Equity Analyst



Sam Koch BBus CFA

Manager

Equity Analyst



William Liu BCom MFin

Equity Analyst



Cooper Rogers BCom GradDipAppFin

Dealer



Tyler McKay BBus

Assistant Dealer



Jesse Hamilton BCom CA

Chief Financial Officer



James McNamara BJourn MComn GradDipFin

Head of Corporate Affairs

Superiority of the LIC structure



Closed-end structure – no applications or redemptions



The ability to make longer term investment decisions



Trades on the ASX which provides intra-day liquidity



Public companies provide stringent corporate governance and accountability of Directors



Provide a stream of fully franked dividends



Provides opportunities – can trade at a premium/ discount to assets

Critical elements of a successful LIC

01

Performance

Investment portfolio performance

02

Dividends

Fully franked dividend yield

03

Fairness

Treat shareholders equitably

04

Engagement

Comprehensive shareholder acknowledgement, engagement, communication and education strategy

Research coverage & awards

Our LICs receive coverage from the following independent investment research providers:



Winner of the LIC category at the Professional Planner | Zenith Fund Awards 2014, 2015, 2016, 2017 and 2018













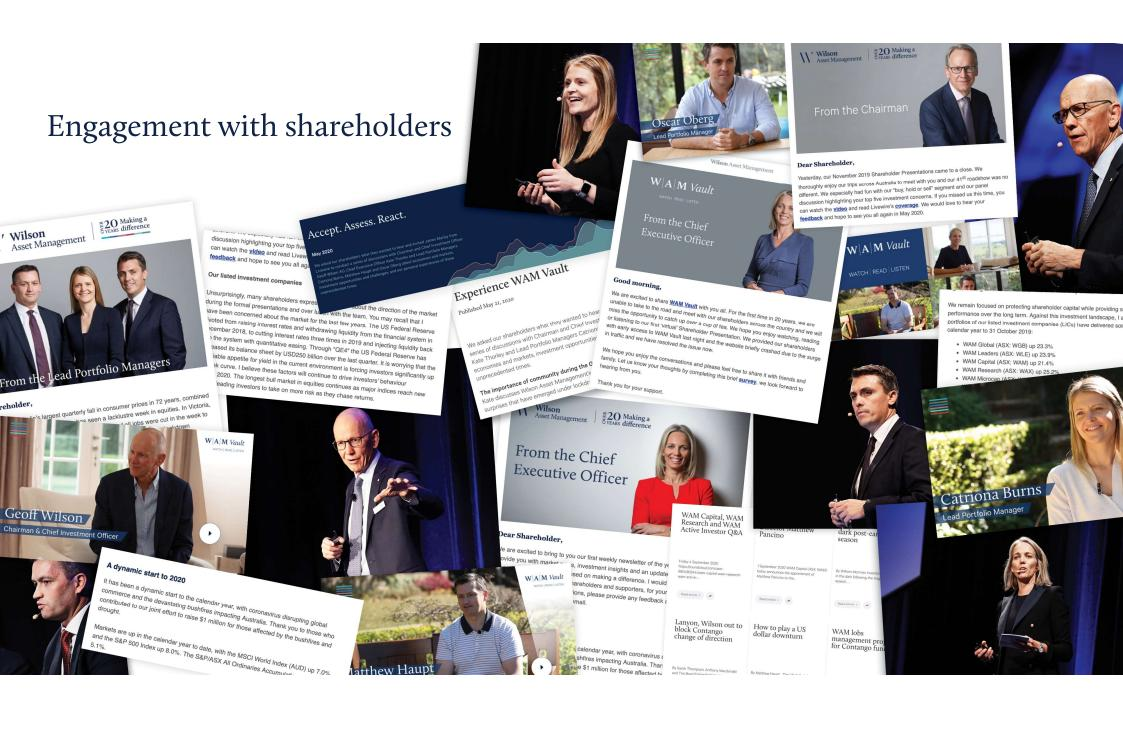












Engagement with stockbrokers, financial planners & wealth managers

- Weekly internal macroeconomic notes
- Quarterly calls with Q&A
- Semi-annual meetings

















WILSONS







crestone.











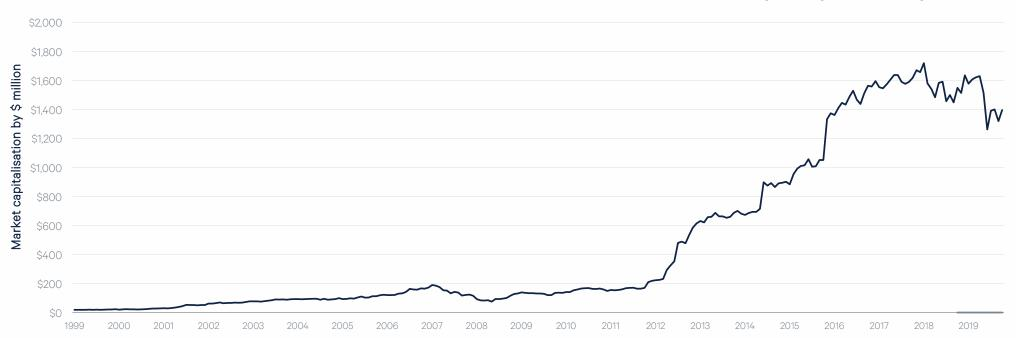
Share price to NTA

W | A | M Capital



Superior growth potential

Growth of WAM Capital by market capitalisation



Capital raisings

W | A | M Capital

FY13-18:

\$906.9m

FY13: \$239.4m

Shares issued via exercise of options

\$202.4m

Shares issued via placement

\$37.0m

FY14: \$72.0

Shares issued via exercise of options

\$43.5m

Shares issued via placement

\$24.7m

DRP underwriting agreement

\$3.8m

FY15: \$196.9m

Shares issued via share purchase plan

\$103.3m

Shares issued via placement

\$90.1m

Shares issued via DRP underwriting

\$3.5m

FY16: \$25.1m

Shares issued via DRP shortfall placement

FY17: \$307.3m

Shares issued via share purchase plan

\$128.4m

Shares issued via placement

\$119.1m

Shares issued via DRP shortfall placements

\$59.8m

FY18: \$66.2m

Shares issued via DRP shortfall placements

Capital raisings

W | A | M Leaders

May 2016:

\$394.3m

Shares issued via an oversubscribed IPO

9,908 investors participated in the IPO, with 4,202 being existing Wilson Asset Management LIC shareholders

\$377.3m

Raised through an option issue over a 1.5 year campaign

The options expired on 17 November 2017 with **95.7%** exercised

W A M Global

June 2018:

\$465.5m

Shares issued by an initial public offering

12,855 investors participated in the IPO, with 8,000 being existing Wilson Asset Management LIC shareholders

W | A | M Microcap

June 2017:

\$154.0m

Shares issued by an oversubscribed IPO 4,769 investors participated in the IPO, with 2,752 of whom were existing Wilson Asset Management LIC shareholders

August 2020:

\$88.0m

Raised through an **oversubscribed**Share Purchase Plan and Placement
More than **55**% of existing shareholders
participated in the SPP

Page 21

Returning to a share price premium to NTA

Post-transition strategy

Our aim:

Consistently deliver absolute returns with a meaningful dividend yield





"Best of breed" managers for each asset class



Australasia-focused with opportunistic approach to other geographies



Diversity of portfolio with continued focus on core asset classes, broadened to selectively include private debt and infrastructure



Consider ex-BLA opportunities (new and follow-on investments) on a standalone merit basis



Combination of primary, secondary and co-investments



Franked dividends

Investment team

Seasoned portfolio manager and IC, with Geoff Wilson AO as Chief Investment Officer and access to our team of 14 investment professionals with combined investment experience of more than 190 years

Branding

Rebranded as WAM Alternative Assets Limited

(ASX: WMA)

Oaktree/BLA

Strong relationship with **Oaktree / ex-BLA** ensures a smooth transition of manager and

continued creation of value

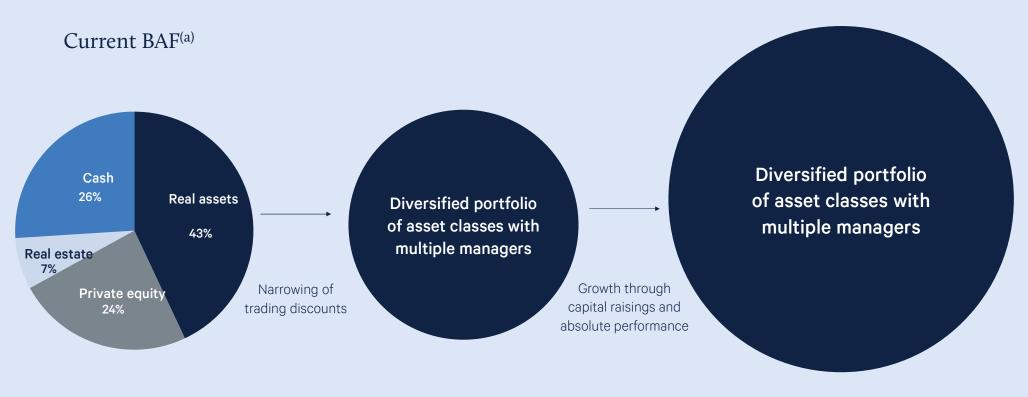
Share price trading

Eliminate the share price discount to NTA through Wilson Asset Management's active

shareholder engagement strategy

Post-transition strategy

W | A | M Alternative Assets



Market cap = \$171m(b)

Market cap = \$211m(c)

Market cap = \$500m-\$1b+

- (a) Portfolio composition as of 31 July 2020
- (b) As of 4 September 2020
- (c) Total portfolio valuation as of 31 July 2020



